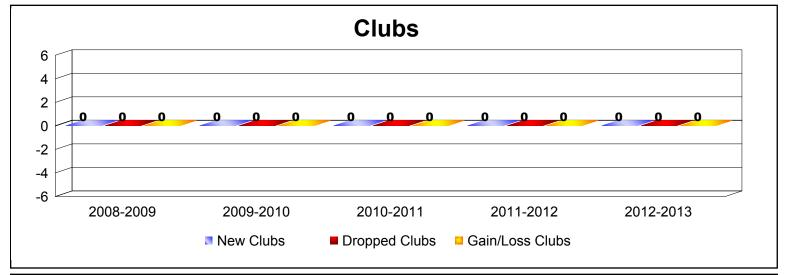
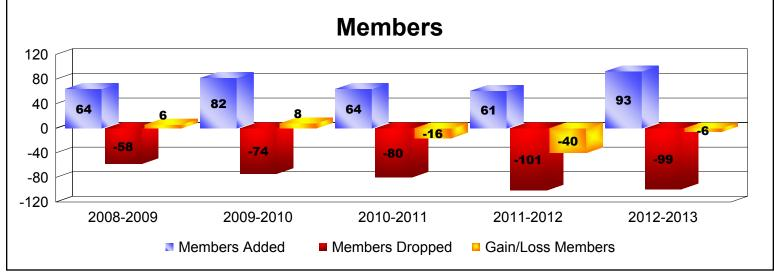
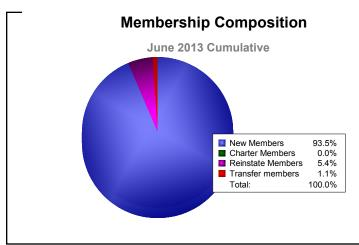
District N 3

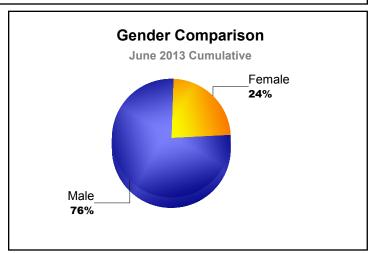
As of June 2013 Cumulative

Year	New Clubs	Dropped Clubs	Gain/ Loss Clubs	New Members	Charter Members	Reinstate Members	Transfer Members	Total Member Added	Total Members Dropped	Gain/ Loss Members
2008-2009	0	0	0	63	0	1	0	64	-58	6
2009-2010	0	0	0	77	0	2	3	82	-74	8
2010-2011	0	0	0	57	0	5	2	64	-80	-16
2011-2012	0	0	0	59	0	2	0	61	-101	-40
2012-2013	0	0	0	87	0	5	1	93	-99	-6
Average	0	0	0	69	0	3	1	73	-82	-10









MBR0065 Page 1 of 1 9/12/2013 11:21:56AM